**ISSUE #6** 

Fillmore Jr/Sr **High School APRIL 2019** 



# **SCHEDULE**


April 2 – 3: NYS ELA Assessment

April 15: Faculty Meeting (03:30)

April 18: 3rd Qtr Awards Assembly (5/6)

April 19-28: Spring Recess











# FIDDLER ON THE ROOF

A special congratulations and thank you to Adrene Reding and James Mullen who directed their last musical for Fillmore CSD. You have both been a staple of our music/arts program here at FCS, and your efforts will be forever imprinted on the students, faculty, and community members that have been privledged enough to enjoy your performances. And, of course, thank you to our incredible troop of student actors for making Fiddler on the Roof possible!

THE FILLMORE

**FORUM** 

Josue Escriban being recognized

As we complete our first round of NYS assessments, I enourage

everyone to remember that these

tests are a moment in our journey towards mastery. We all have

much more to learn, room

to grow, and experiences to share.

at the Young Artist Award Concert, and Mr. Mullen and Mrs. Reding performing their last

musical of their careers.

Interscholastic Reading

# **FAMILY STEAM NIGHT**

Fillmore will be hosting our first Family STEAM night on Tuesday, April 16th from 5-7. Thank you to Mrs. Anderson, Mrs. Hardy, Mrs. Wagner, Mrs. Coon, and Mrs. Glasner for all your efforts in making this night possible!

Free April 16th? Stop by, eat, and participate in the fun!









## **Assessment: Tools to Promote Instructional Planning**

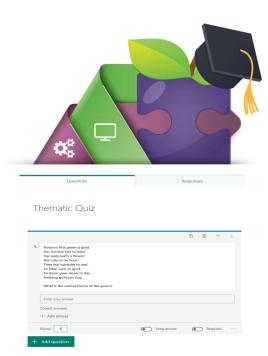
As educators, how do we know what students know?

It is imperative, if we are to provide individualized supports to students, that we recognize, understand, and utilize, for instructional purposes, students' strengths and weakeness' in a particular content or skill.

While there are innumerable tools out there that promote this analysis (e.g. Edoctrina, Schoology, Unified Classroom, etc.), I want to discuss one of the simplest assessment tools I've found: Microsoft Froms. This powerful program, and the options it affords, has come a long way since it's initial publication. Here are just a few of the benefits of using Microsoft Forms to track student performance for the purpose of future instructional planning:

#### Simplicity:

Creating an assessment using forms is easy. You simply input your question/content, determine the correct answer (if a singular one exists), and how many points you want it to count for. The best part: MS Forms will grade it for you! Additionally, you will have a record of your students performances from the beginning to the end of the year. You can formulate your own question bank to create new assessments with later on in the year, saving you time and energy.





#### **Analysis:**

Easily one of the best features of Microsoft Forms is its analysis of student performance.

MS Forms will provide the teacher with actionable information regarding his/her students' performance.

From how many students

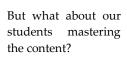
answered correctly on a particular question, to the proficiency of a grade level, forms gives us a detailed look at our students' progress to use to make meaningful changes to our instruction.

#### Individualization:

An exciting new feature of Forms is branching, which supports unprecedented differentiation.

*Branching*, or the ability to progress students to a particular question, link, or piece of information based on their answer to a prior question, allows for teachers to pinpoint students mastery, while similtaneously providing support for students who may need it.

Want to embed resources for those who really struggle? With MS Forms you can direct students to remedial content if they answer incorrectly, direct them to additional questions to identify why errors are occurring, or even send a message to you to indicate that this student requires further help.



You can promote individualization and advancement by directing students to links, videos, and content should they



receive a minimum score, allowing them to advance onto increasingly complex material without the need to grade, analyze, and direct the student.

### **Conclusion:**

MS Forms represents just one of many assessment tools available to use here at Fillmore CSD. Whatever tool you use, consider the fundamental question: does this tool promote my knowing what students know?

MS Forms represents a quick, easy, intuitive method of assessing students' progress. For more information, please go to:

<u>https://education.microsoft.com/courses-and-resources/courses/forms</u> or speak with Mike Burr and Betsy Hardy.